# School Play & Sports

Helping to get children active!















# Dragon Play & Sports

# Making playtimes fun again!!

As an independent play company we pride ourselves on sourcing the very best play and sports equipment solutions from our extensive partner list. We have aligned ourselves with market leaders in the outdoor recreation industry to provide our customers with an unrivalled choice of products and services. With 30 years combined experience in the UK play industry we also know that each site has its own unique requirements and we use our knowledge to work closely with our customers to generate solutions that blend seamlessly with the environment, whether that be an urban or a rural setting. By working with Dragon Play & Sports you combine world class products with experience, trust and support.

## What we offer:



# Contents

# Physical P.4

- o Climbing units
- o Trim trails
- o Clamber stacks
- o Play frame



# Coanitive P. 46

- o Timber play towers
- o Steel play towers
- o Play panels



#### Social P.83

- o Story telling seating
- o Mud kitchens
- 0 Huts
- o Role play

# Communication P. 78 O Animal posts

- o Totem poles
- o Sleeper play scenes
- o Marker posts

# Creative P. 96

- o Sand play
- o Water play
- o Musical play
- O Eco play



## Health & Fitness P. 106

- o Multi Use Games Area
- o Ninja Agility Course
- o Outdoor gyms
- o Teaball
- o Balance parks







# Physical

# The importance of physical play



Physical play includes activities that use physical movements to allow children to use their energy, and give children the chance to develop gross and fine motor skills, learn new things and encourage interaction and group play.

Physical play also benefits a child's health. Understanding the importance of physical play is vital to your child's development.

# Climbing













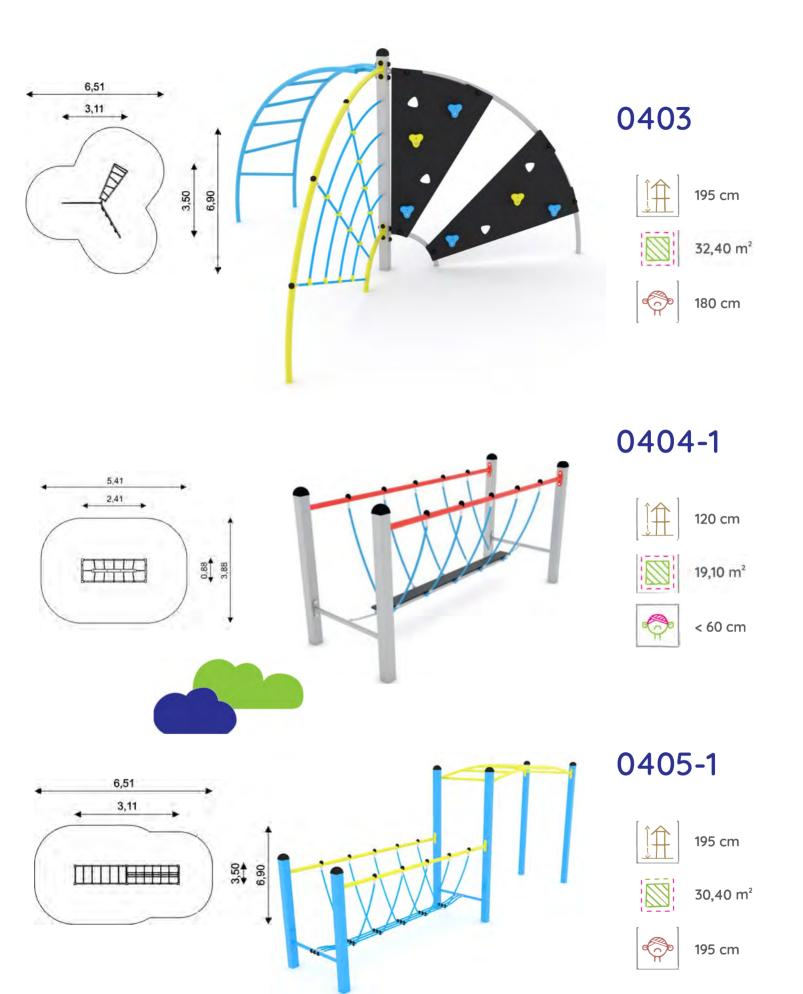








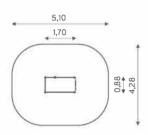








\* Flexible dimensions and modular system giving possibility to configure according to individual needs









195 cm

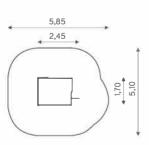


19,30 m<sup>2</sup>



180 cm









## 0402



195 cm

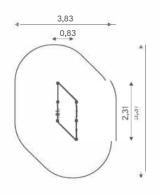


25,20 m<sup>2</sup>



180 cm

### WD 1460





110 cm



16,79 m<sup>2</sup>

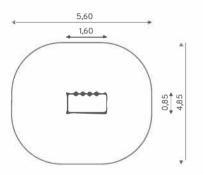


99 cm











### WD 1417



230 cm



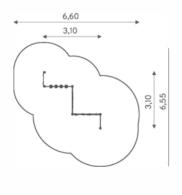
22,28 m<sup>2</sup>



220 cm









## WD 1419



230 cm



29,70 m<sup>2</sup>




220 cm



# ## 197 cm | 197 cm | 30,84 m² | 187 cm | 187 cm



# 4,00



## WD 1459



103 cm

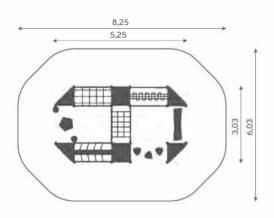


13,60 m<sup>2</sup>



< 60 cm







## WD 1461



140 cm



< 60 cm



44,37 m<sup>2</sup>



< 60 cm





# 0412



# 0108-2 | 165 cm | 25,78 m² | < 60 cm | < 60 c














#### Colour & material options













only in HPL

 only in polypropylene (PP) combination ropes with steel core



#### Anchoring options:

- deep to the ground 55 cm
- to concrete with plates 5 cm
- to concrete with plates 55 cm








#### Optional change:

- from anti-slip HPL to anti-slip and waterproof plywood
- from PP rope to nylon combination ropes with steel core (black colour only)

<sup>\*</sup> Material options apply to selected products, for more information visit: www.vinci-play.com



# WD 1437



103 cm



27,25 m<sup>2</sup>



< 60 cm

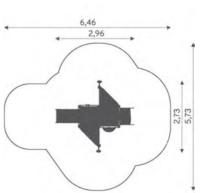
















260 cm



59 cm



25,52 m<sup>2</sup>

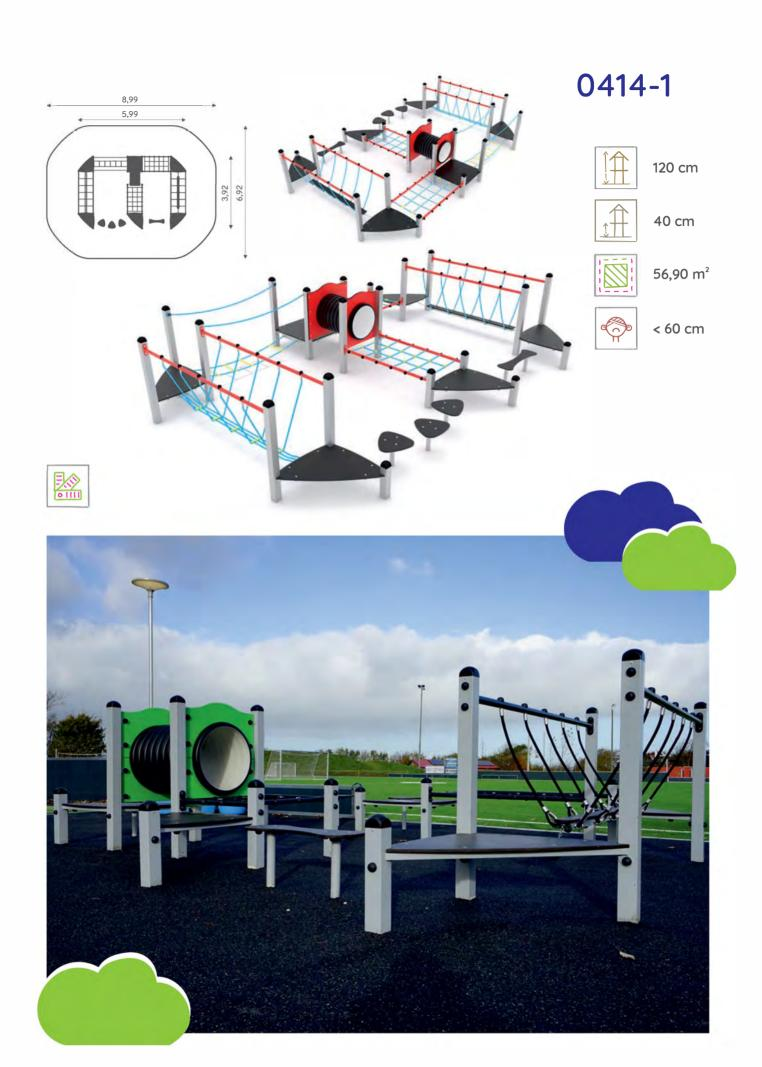


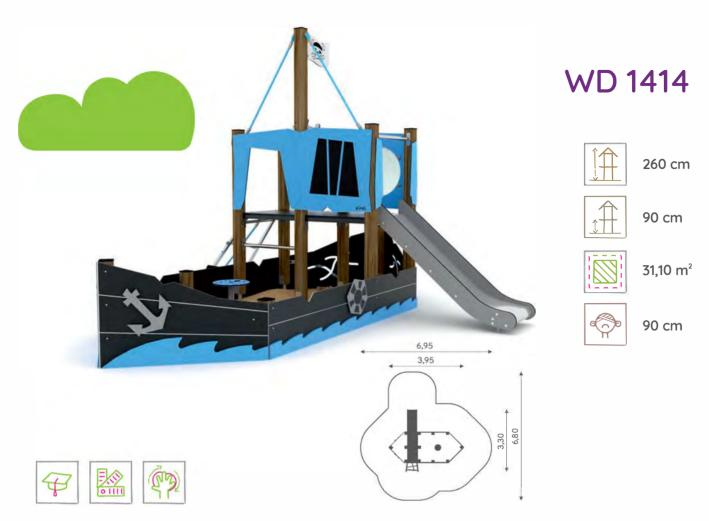
< 60 cm



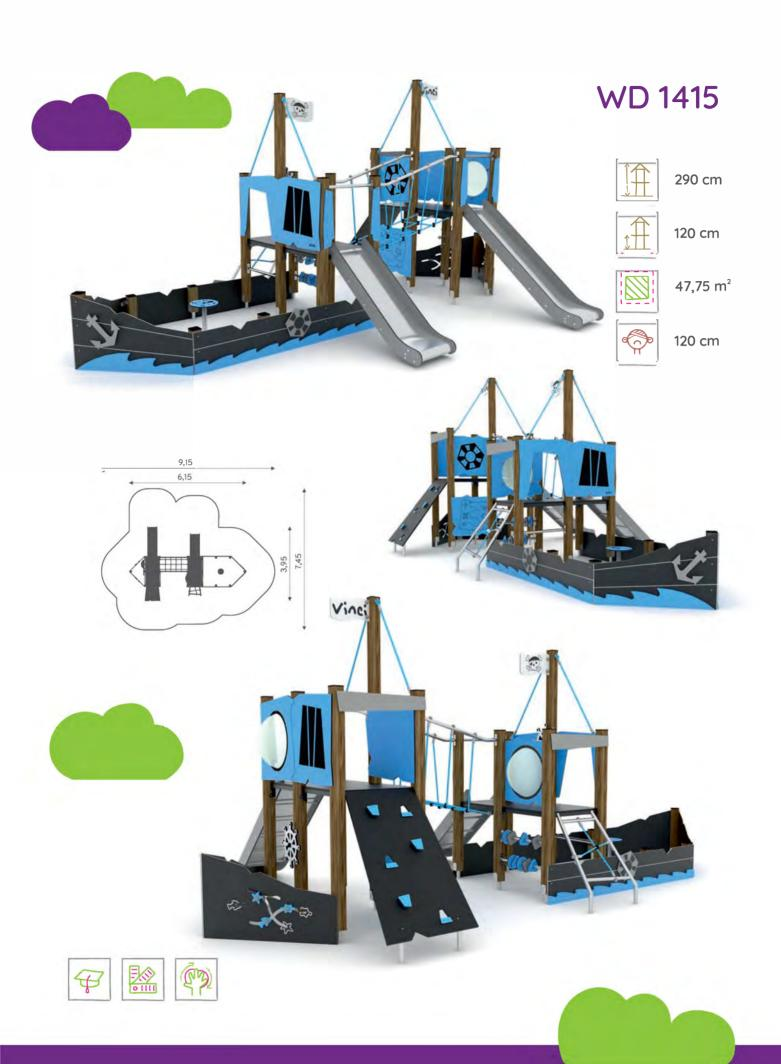


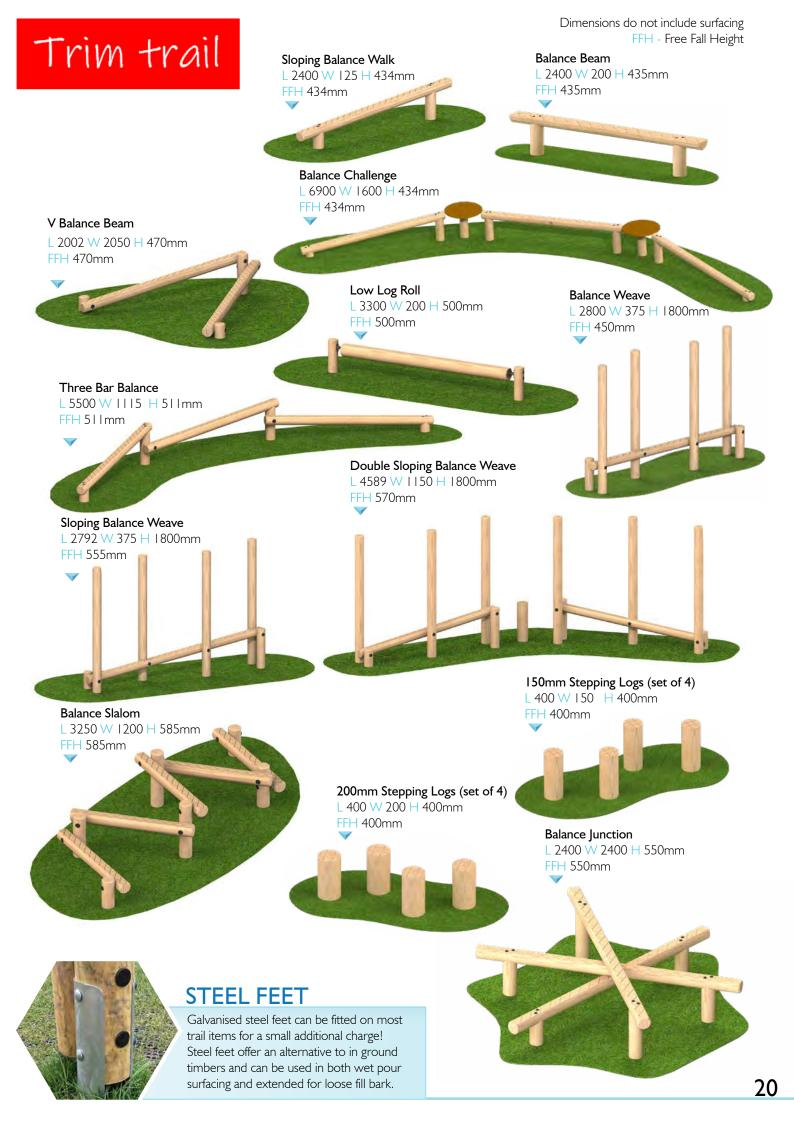




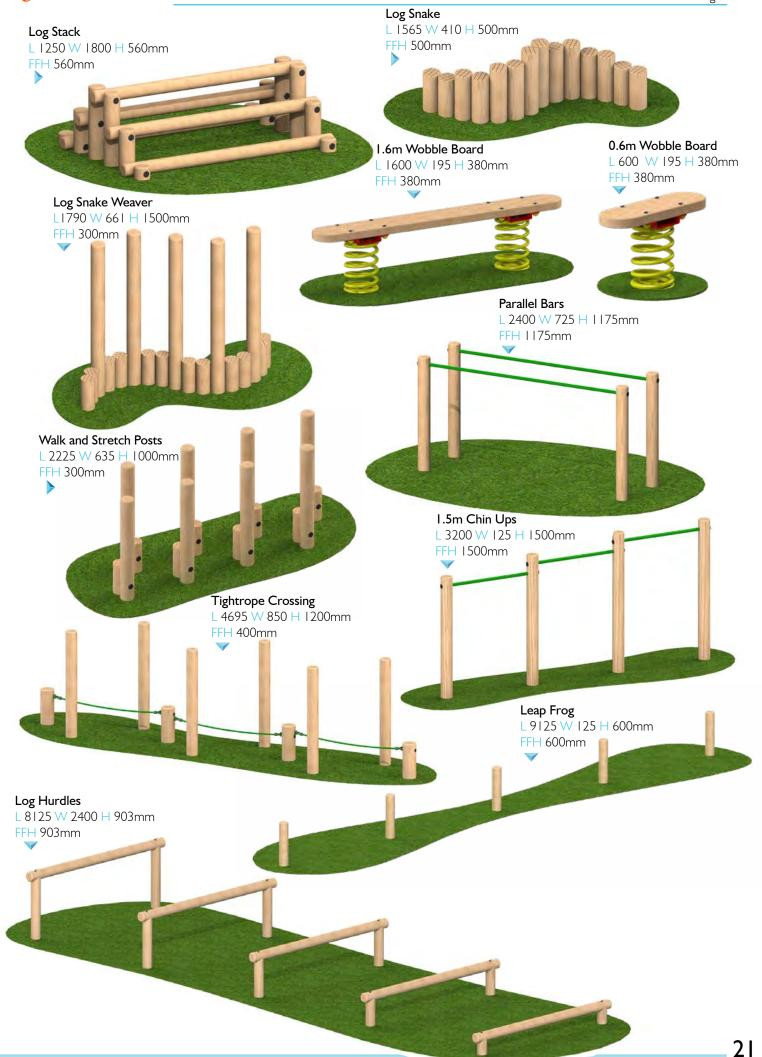




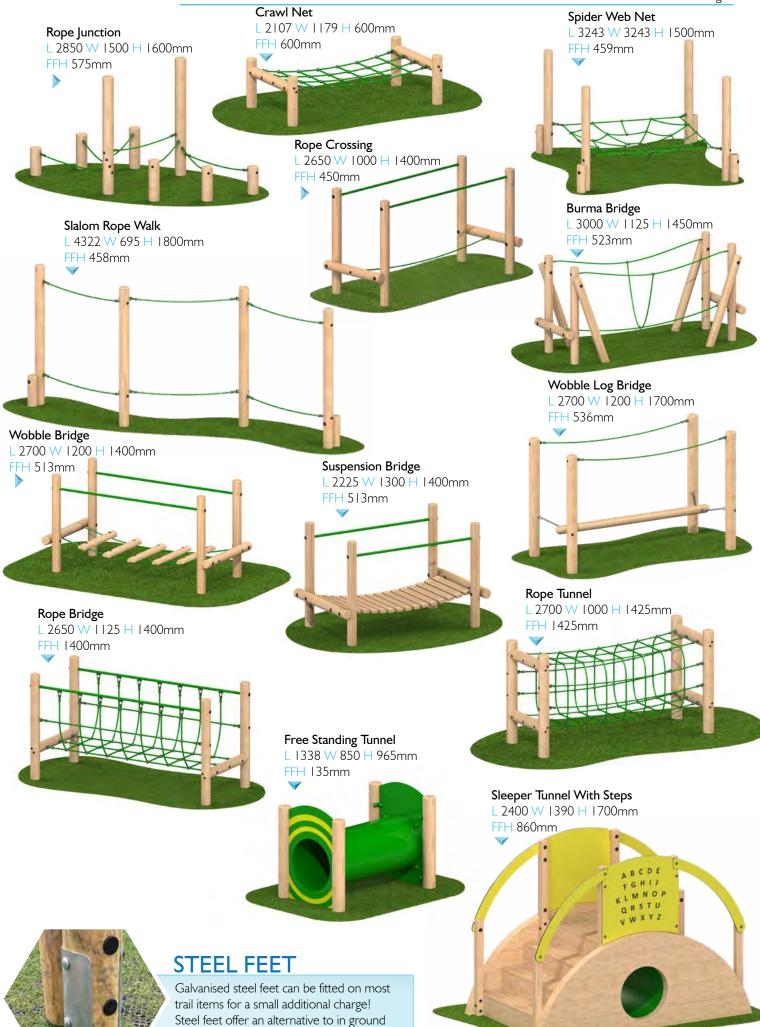




#### Ysgol trail items

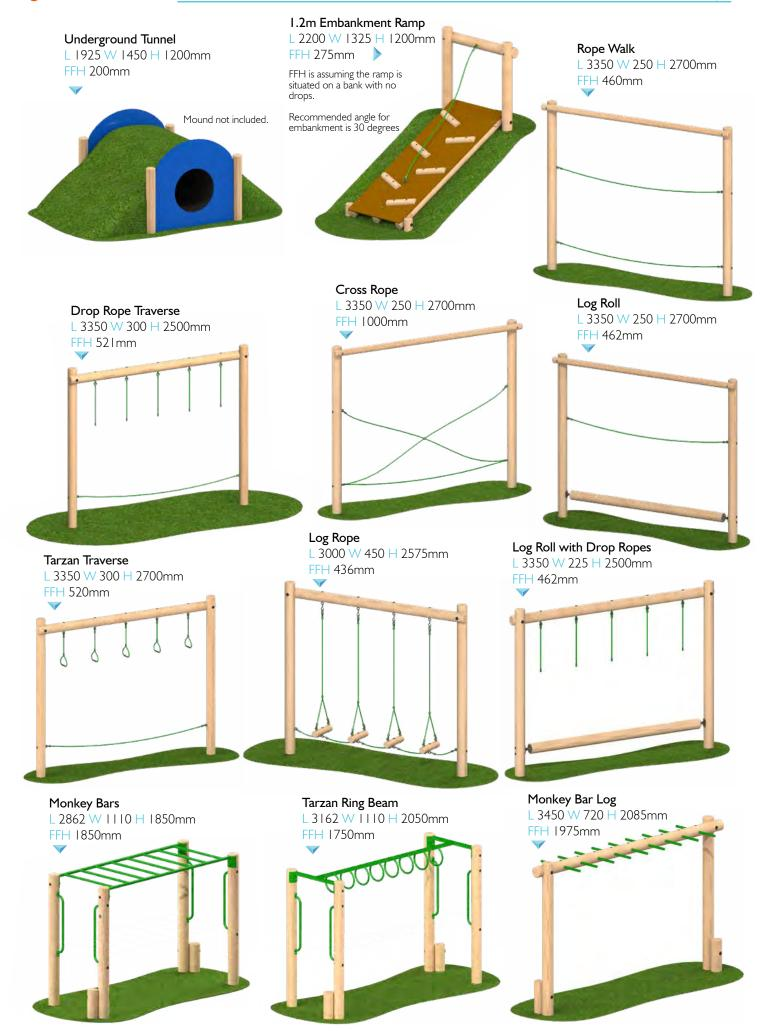


22



timbers and can be used in both wet pour

surfacing and extended for loose fill bark.






A-Frame Low

**FFH 1500mm** 

L 1974 W 1600 H 1500mm



A-Frame Low with Nets

FFH 1500mm

L 1516 W 2110 H 1500mm

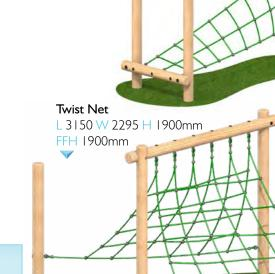
Log Climber Low

FFH 1500mm

L 1692 W 1849 H 1500mm







Mini Twist Net

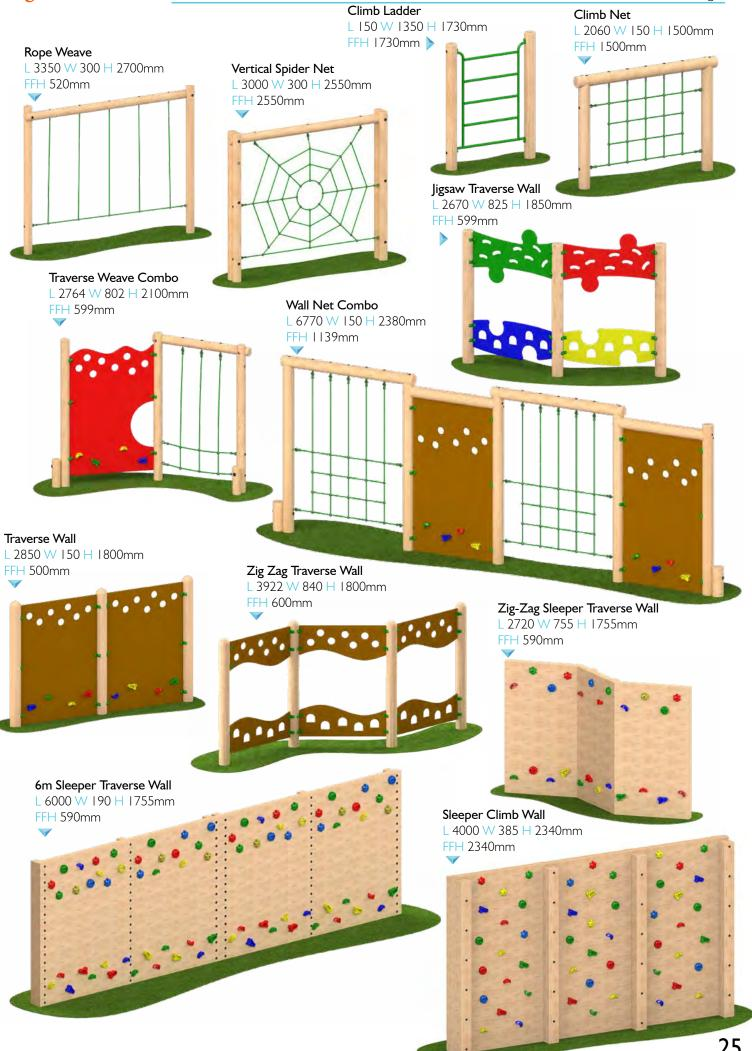
FFH 1500mm >

2632 W I 100 H I 500mm

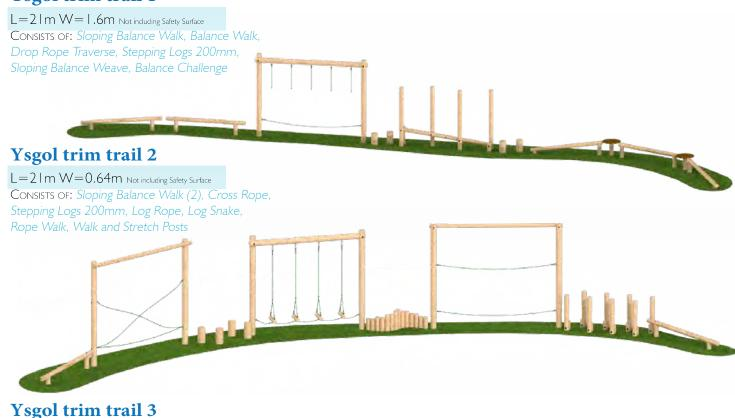
#### STEEL FEET

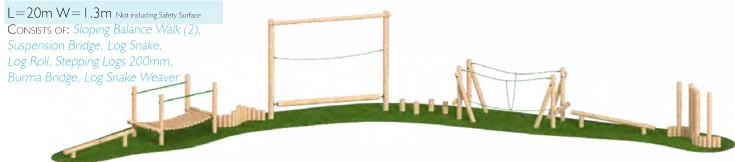
Galvanised steel feet can be fitted on most trail items for a small additional charge! Steel feet offer an alternative to in ground timbers and can be used in both wet pour surfacing and extended for loose fill bark.

#### Ysgol trail items



#### Ysgol trim trail 1





#### Ysgol trim trail 4



#### Ysgol trim trail 5



#### Ysgol trim trails

#### Ysgol trim trail 6

L=24m W= 1.6m Not including Safety Surface

Consists of: Balance Challenge, Log Rope,

Stepping Logs 200mm, Double Sloping Balance

Weave, Drop Rope Traverse, Balance Slalom

#### Ysgol trim trail 7



#### Ysgol trim trail 8

 $L\!=\!13.75 m\ W\!=\!0.6 m\ \text{Not including Safety Surface}$  Consists of: Balance Walk (2), Rope Walk, Log Rope, Cross Rope

#### Ysgol trim trail 9

L=9m W=0.8m Not including Safety Surface
Consists of: Slalom Rope Walk, Log Snake,
Jigsaw Traverse Wall



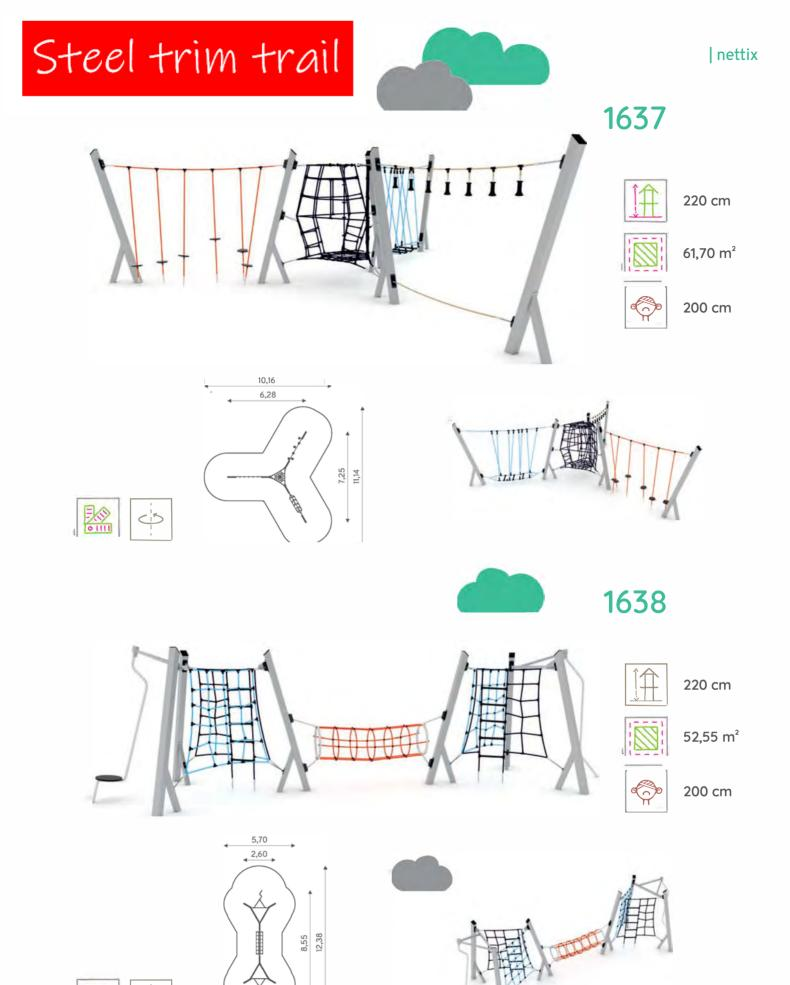
#### Ysgol trim trail 10

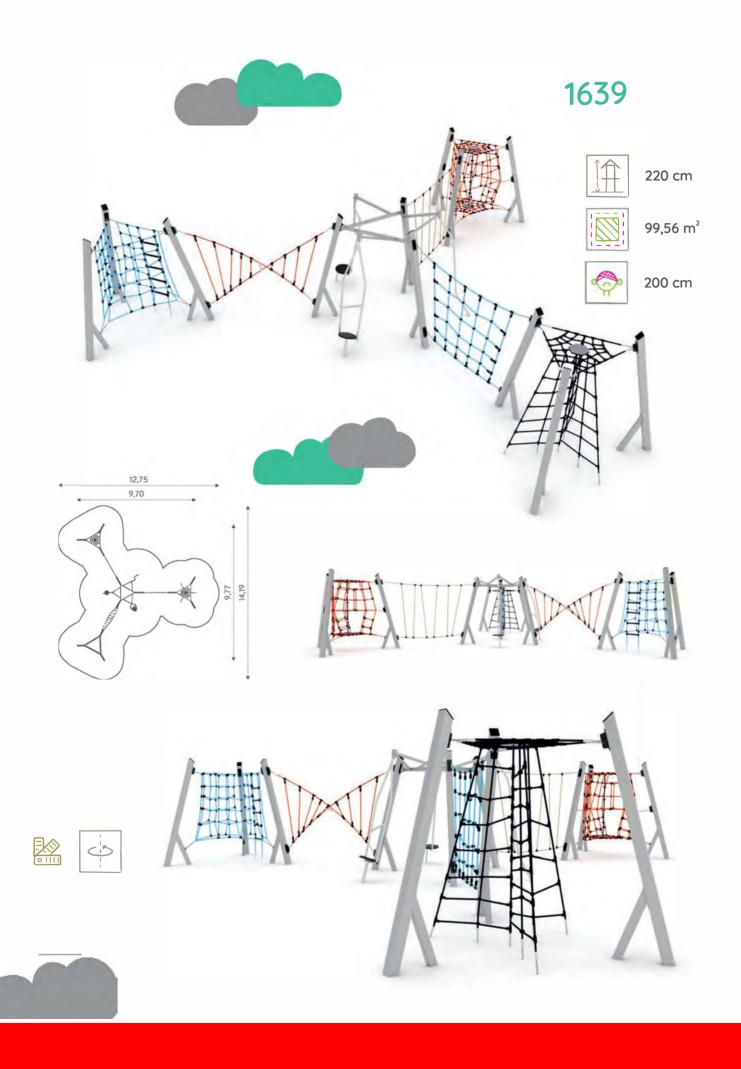





#### STEEL FEET

Galvanised steel feet can be fitted for a small additional charge! Steel feet offer an alternative to in ground timbers and can be used in both wet pour surfacing and extended for loose fill bark.





# 1640 220 cm HIIII 119,75 m<sup>2</sup> 200 cm 13,02 9,13









# Clamber Stacks



#### Clamber Stack Midi

**Product Dimensions** 

2510mm (L) 2295mm (W) 1800mm (H)

FFH: 900mm

Minimum Surface Area: 22.5m<sup>2</sup>

5700mm (L) 5300mm (W)

Age Range: 5+

Steel feet option will increase

FFH to 1200mm



#### **Steel Feet**

Galvanised steel feet can be fitted on all Clamber Stacks for a small additional charge!

Steel feet offer an alternative to in ground timbers and can be used in both wet pour surfacing and extended for loose fill bark. The feet are securely fixed to the base of the timbers with all fixings concealed.



#### Clamber Stack Midi with Deck

**Product Dimensions** 

2510mm (L) 3140mm (W) 1800mm (H)

FFH: 900mm

Minimum Surface Area: 27.4m<sup>2</sup>

6200mm (L) 6600mm (W)

Age Range: 5+

Steel feet option will increase

FFH to 1200mm







#### Clamber Stack Piccolo

#### **Product Dimensions**

2030mm (L) 1810mm (W) 1675mm (H)

FFH: 599mm

No safety surface is required as the

FFH is less than 600mm


Minimum Area Required: 18.7m<sup>2</sup>

5100mm (L) 4800mm (W)

Age Range: 5+

Steel feet option will increase

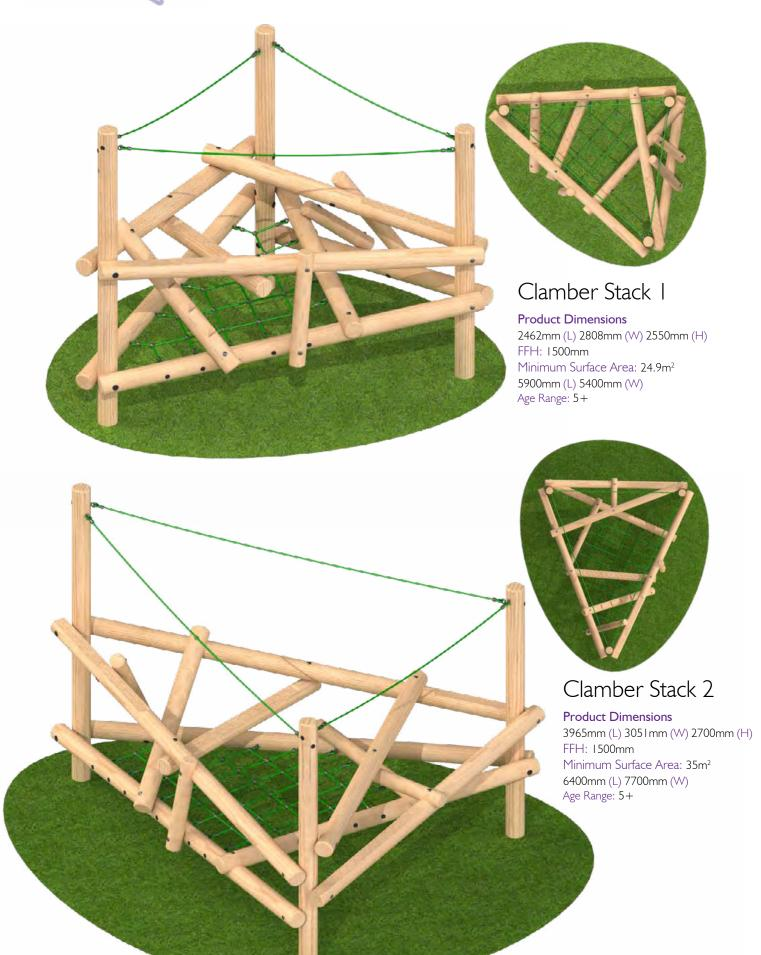
FFH to 899mm





FFH: Free Fall Height







#### Clamber Stack Sorella

#### **Product Dimensions**

3620mm (L) 3200mm (W) 1750mm (H)

FFH: 599mm

No safety surface is required as the


FFH is less than 600mm

Minimum Area Required: 28m<sup>2</sup>

6700mm (L) 6200mm (W)

Age Range: 5+

Steel feet option will increase FFH to 899mm




#### Clamber Stack Sorella with additional ropes

All dimensions are the same as the standard Clamber Stack Sorella.

The **Clamber Stack Sorella** is also available with additional ropes.

Steel feet option will increase FFH to 899mm







#### **Steel Feet**


Galvanised steel feet can be fitted on all Clamber Stacks for a small additional charge!

Steel feet offer an alternative to in ground timbers and can be used in both wet pour surfacing and extended for loose fill bark. The feet are securely fixed to the base of the timbers with all fixings concealed.













#### Clamber Stack Passo **Product Dimensions** 6000mm (L) 5480mm (W) 2700mm (H)

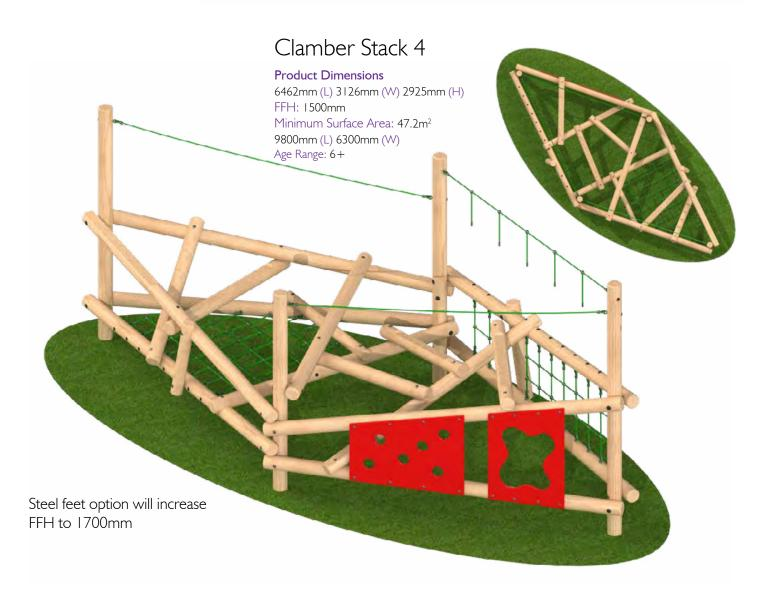
FFH: 1500mm Minimum Surface Area: 62m<sup>2</sup>

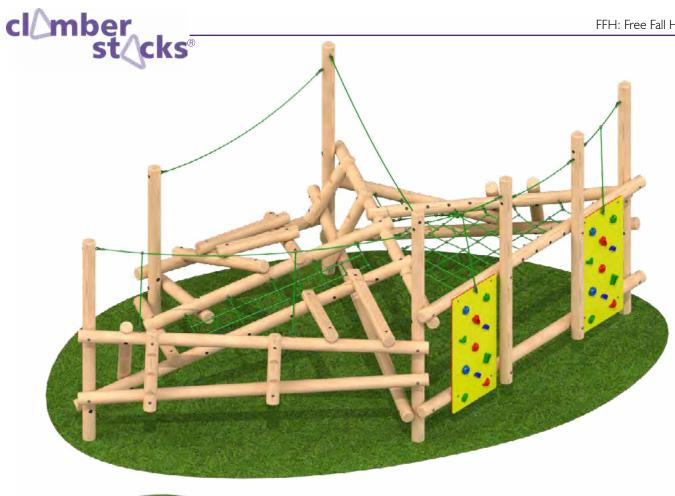
9200mm (L) 9500mm (W)


Age Range: 6+













## Play frames



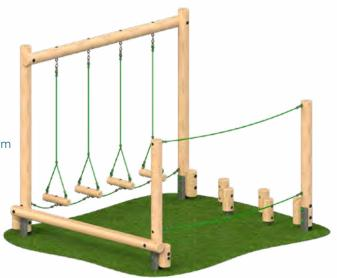
#### Spire

L 2900 W 3223 H 2600mm FFH 530mm

Min Surface Area 33.9m<sup>2</sup> Min Space Required 6.23m x 5.9m

Consists of:

Log Rope Rope Walk Balance Beam Stepping Logs





#### **Elevate**

L 4125 W 2900 H 2600mm FFH 550mm

Min Surface Area 39.11m<sup>2</sup>

Min Space Required  $7.12m \times 5.9m$ 

Consists of:

Log Rope Wobble Bridge Rope Walk Balance Beam





#### Crest

L 2950 W 2875 H 2522mm FFH 1337mm

Min Surface Area 32.4m<sup>2</sup>

Min Space Required 5.95m x 5.8m

Consists of:

Traverse Net
Zig Zag Steel Bars
Log Climber
Chin Up Bar
Rope Chain Traverse





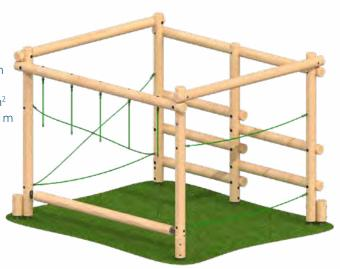
# PILy \_\_\_\_ Freemes



#### **Ascent**

L 3512 W 3062 H 2600mm **FFH** 1435mm Safety Surface Area 37.56m<sup>2</sup> Min Space Required 6.5 x 6.1m Consists of:

Rope Walk Log Roll with Drop Ropes Cross Rope Timber Log Climber





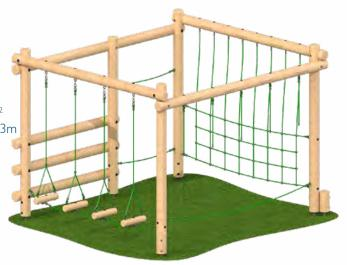
#### **Peak**

L 3162 W 3631 H 2600mm **FFH** 1240mm

Safety Surface Area 38.45m<sup>2</sup> Min Space Required 6.16 x 6.63m

#### Consists of:

Log Rope Timber Log Climber Rope Walk Traverse Net Drop Rope Traverse





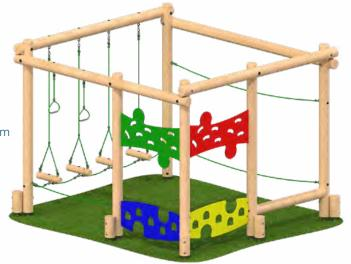
#### **Apex**

L 3206 W 3675 H 2600mm **FFH** 599mm

Safety Surface Area 39.16m<sup>2</sup> Min Space Required 6.67 x 6.20m

#### Consists of:

Jigsaw Traverse Panels Balance Beam Rope Walk Log Rope Tarzan Traverse





# Altitude L 5862 W 2219 H 2485mm FFH 1747mm Safety Surface Area 42.54m² Min Space Required 8.96 x 5.26m Consists of: Tarzan Ring Beam Jigsaw Traverse Panels Traverse Net Rope Walk Chin Up Bar



#### Vertex

L 508 I W 3600 H 2700mm FFH 1355mm

Safety Surface Area 50.29m<sup>2</sup> Min Space Required 8.08 x 6.6m

#### Consists of:

Jigsaw Traverse Panels Traverse Net

Timber Log Climber

Balance Beam x2

Tarzan Traverse

izaii iiavei:

Cross Rope

Log Roll with Drop Ropes Rope Walk





#### Zenith

L 6312 W 3281 H 2600mm FFH 1340mm

Total Safety Surface Area 55.8m<sup>2</sup> Min Space Required 9.31 x 6.28m

#### Consists of:

Traverse Net

Tarzan Traverse

Log Rope

Cross Rope

Log Roll with Drop Ropes

Rope Walk

Balance Beam

Timber Log Climber





# Plby \_\_\_\_ Freemes

#### Summit

L 5981 W 6356 H 2600mm **FFH** 1777mm

Total Safety Surface Area 81.77m<sup>2</sup> Min Space Required 8.94 x 9.39m

#### Consists of:

Tarzan Traverse Log Rope

Cross Rope

Timber Log Climber (x2)

Log Roll with Drop Ropes

Tarzan Ring Beam

Rope Weave

Jigsaw Traverse Panels

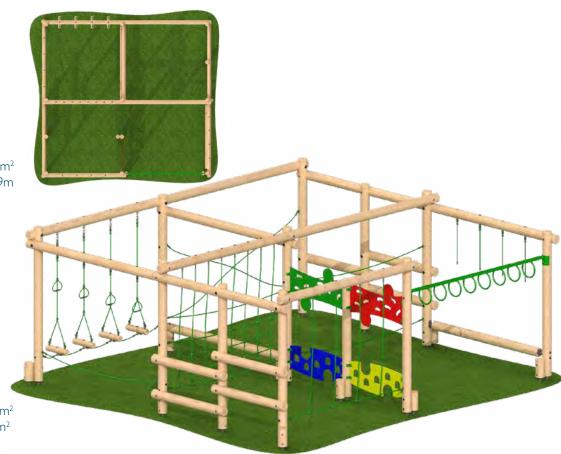
Traverse Net

Balance Beam

Rope Walk

#### Safety Surface Area Split

 $FFH | 1500 > 1777mm = 20.82m^2$  $FFH 1500 > 2190 mm = 60.95 m^2$ 



#### **Pinnacle**

L 9536 W 5881 H 2600mm **FFH** 2190mm

Total Safety Surface Area 107.74m<sup>2</sup> Min Space Required 12.46 x 8.8m

#### Consists of:

Jigsaw Traverse Panels

Rope Weave

Traverse Net

Log Rope

Rope Walk

Timber Log Climber

Tarzan Traverse

Spider Web Net Drop Rope Traverse

Cross Rope

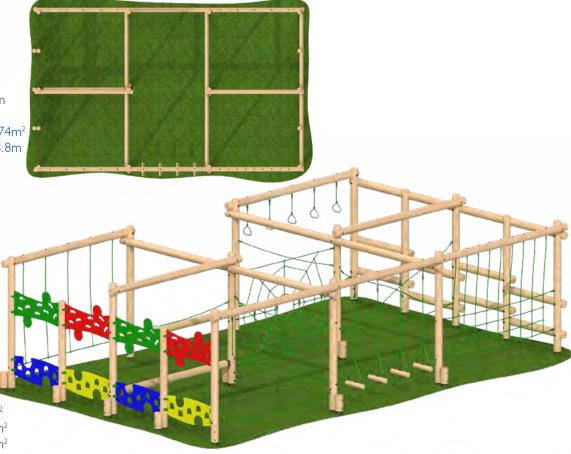
Balance Beam

Log Roll

#### Safety Surface Area Split

 $FFH < 600mm = 25.41m^2$  $FFH 600 > 1500 = 58.34m^2$ 

 $FFH 1500 > 2190 = 23.99m^2$ 



## Cognitive

Cognitive development refers to the way in which a child learns, solves problems, acquires knowledge about the surrounding environment and increases the ability to interact with it



Children acquire different cognitive skills as they meet certain developmental milestones. our cognitive play equipment range help children improve cognitive development in memory, concentration, attention, perception, imagination and creativity.

#### WD 1409





340 cm



150 cm



37,60 m<sup>2</sup>



185 cm













#### wooden



#### WD 1452



260 cm



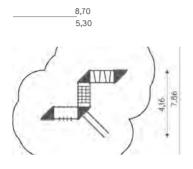
180 cm



52,54 m<sup>2</sup>



250 cm















#### WD 1449



370 cm

180 cm

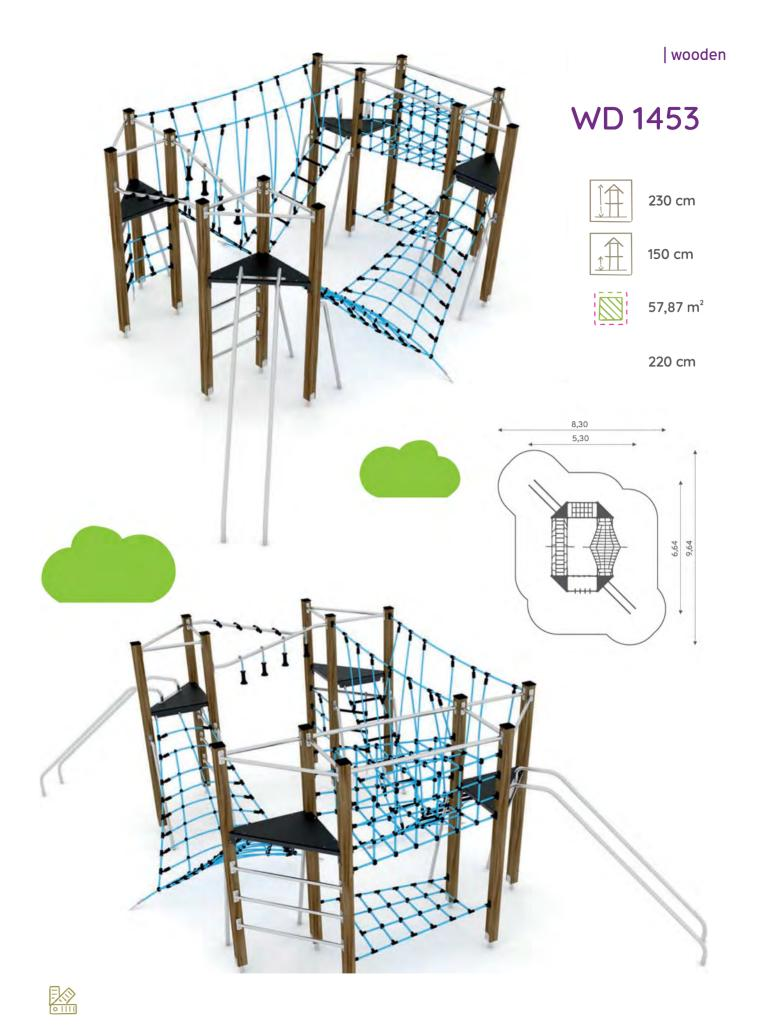


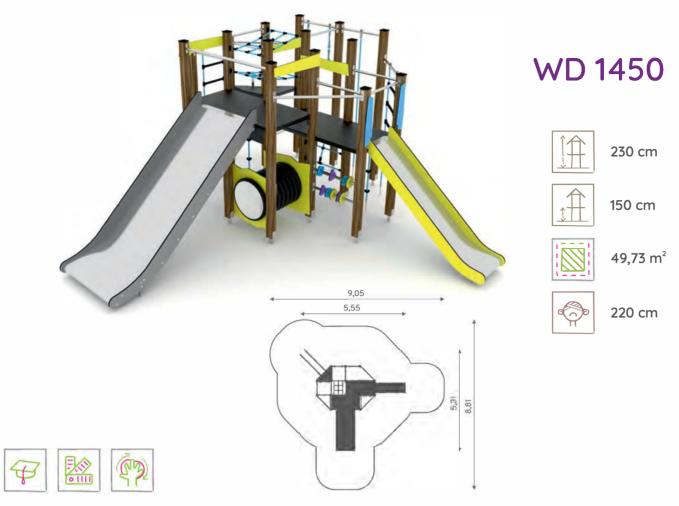
30,52 m<sup>2</sup>



220 cm













### Steel play towers



Our steel play towers Series comprises modern tower structures with many features that will delight both younger and older children. Colourful towers enriched with musical elements are just the perfect place to have some fun with fellow companions and are also a great spot for relaxation. A vast variety of devices with educational elements facilitate the integration of children of different fitness levels.

#### **COLOUR & MATERIAL OPTIONS**



C1 HPL



C2 HPL



C3 HPL



C9 HPL





Colour variants



**Anchoring options** 



Optional change

#### **ITEMS IN THIS COLLECTION**












































#### **ITEMS IN THIS COLLECTION**















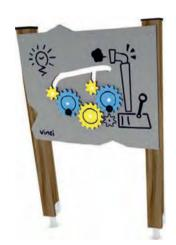




# Play Panels

# WD 1467

# WD 1468





130 cm



10,03 m<sup>2</sup>









130 cm



10,03 m<sup>2</sup>





# WD 1469

# WD 1470





130 cm



10,03 m<sup>2</sup>







130 cm



10,03 m<sup>2</sup>



# WD 1471

# WD 1472





130 cm



10,03 m<sup>2</sup>







130 cm



10,03 m<sup>2</sup>







# WD 1473

# WD 1474






130 cm



10,03 m<sup>2</sup>









130 cm



10,03 m<sup>2</sup>



# WD 1475

# WD 1476





130 cm



10,03 m<sup>2</sup>







130 cm



10,03 m<sup>2</sup>



# WD 1477

# 77 WD 1478






130 cm



10,03 m<sup>2</sup>







130 cm



10,03 m<sup>2</sup>




# Communication

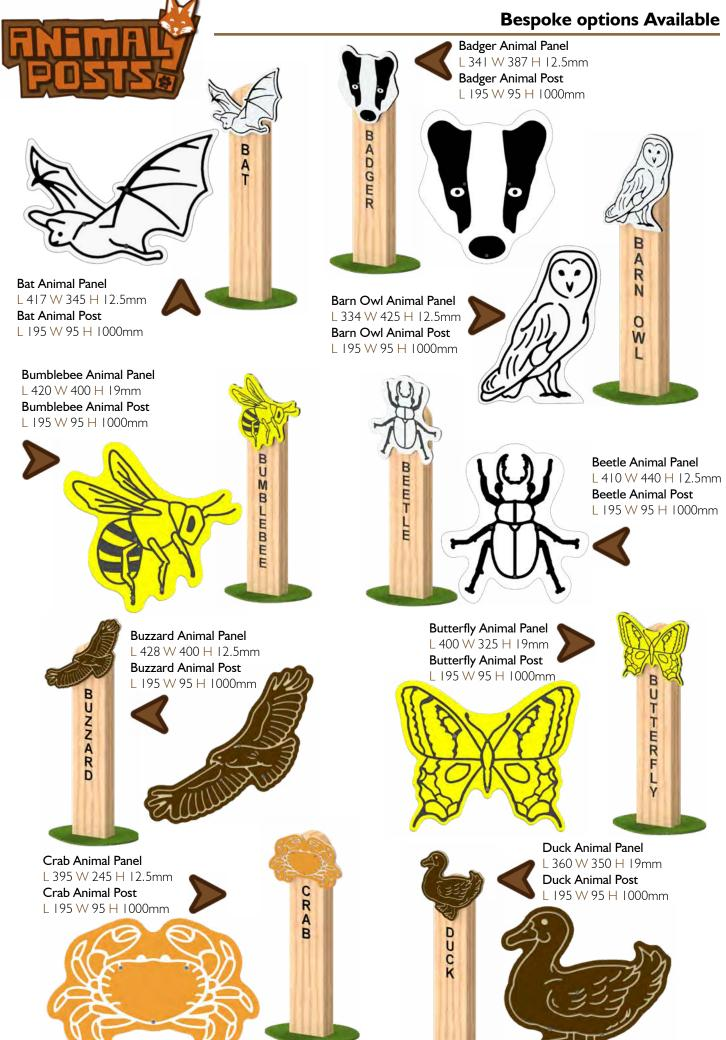


Our communication play range encourages the use of using words, nuances or gestures for example, a nursery rhyme.

Along with themed imagination play and new word and object learning...









#### **SEASONAL TOTEM POLES**

#### **Dimensions**

L: 195mm W: 95mm H: 1500mm Spring Totem Summer Totem Autumn Totem Winter Totem



The seasonal totem poles contain playful references to each season of the year.



#### **Dimensions**

L: 195mm W: 95mm H: 1500mm Twinkle Twinkle

Each totem pole contains a nursery rhyme with icons.





## **PLAY TIME** TOTEM POLES

#### **Dimensions**


L: 195mm W: 95mm H: 1500mm Minibeast Manor Finger Maze Madness Treasure Map Height & Hands


spider climbed up

Like a diamond in the sky.

Each totem pole brings a new dimension of educational play to a playground.

All totems available as a group or individually.








# 1600 Metres

#### Marker Mast Post

L 150 W 150 H 1000mm Marker Masts are designed to provide useful information for any trail.

Constructed from 150mm diameter round timber and recycled HDPE. Each post has an information sign recessed into the angle top with an additional arrow marker which can be rotated 360 Degrees.

Each Marker Mast comes with distance sign & directional arrow.



Walk a Mile Sign

L 720 W 125 H 1250mm



#### Different Signs Available



# Social Play

Social play is any play which children interact with each other. The type of play is structured and it may incorporate elements of pretend, learning and imagination.

Through social play children learn how to share, cooperate, take turns and express emotions.

Social play also promotes physical activity and moral reasoning.





Story Telling Chair L 780mm W 485mm H 1400mm

Once Upon A Time Chair L 775mm W 772mm H 1336mm Engraved as Standard



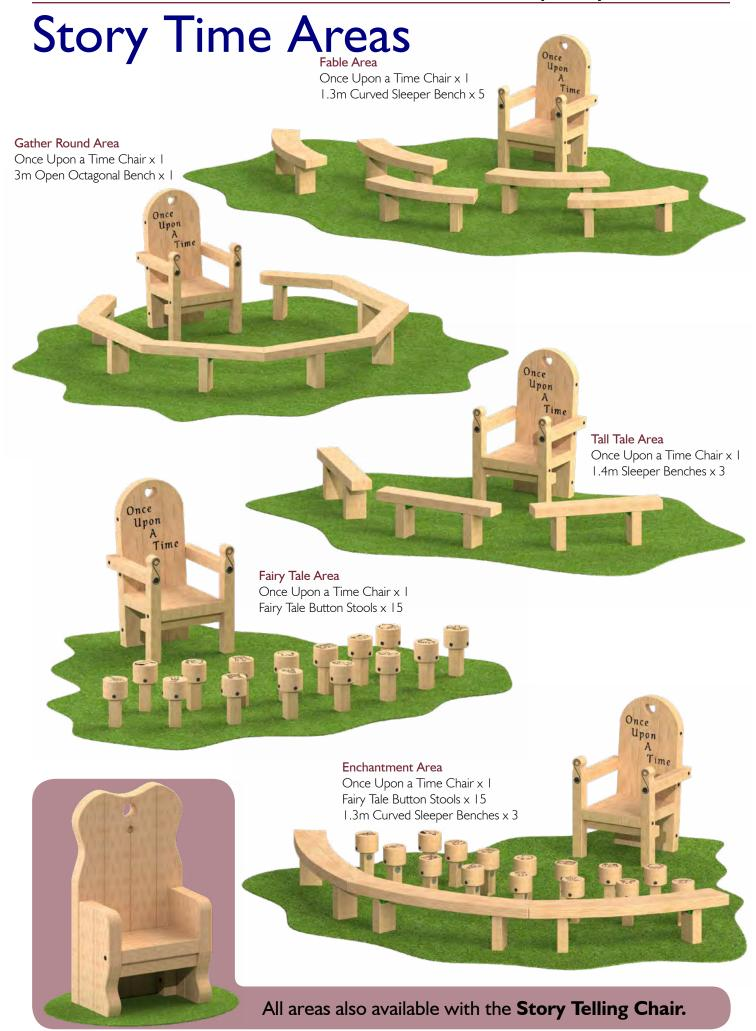
I.3m Curved Sleeper Bench







**3.6m Sleeper Bench** L 3600 W 195 H 420mm Story Time Seating Story Time Happily Ever Age Once John A Time 1.3m Engraved Curved Bench Group L 3132 W 1153 H 420mm 1.3m Once Upon A Time Bench Once Upon A Time 1.3m Happily Ever After Bench 1.3m Story Time Bench Happily Ever After Story Time 1.3m Engraved Curved Benches L 1294 W 385 H 420mm Once Upon A Time Happily Ever Aries Story Time 1.8m Engraved Curved Bench Group L 4337 W I 508 H 420mm 1.8m Once Upon A Time Bench Once Upon A Time 1.8m Happily Ever After Bench 1.8m Story Time Bench Happily Ever After Story Time 1.8m Engraved Curved Benches L 1793 W 388 H 420mm **Additional Toadstool** colours available. **Toadstool** L 300 W 300 H 400mm



# **Mud Kitchens**



Small Mud Kitchen (Old Style)

DD-SMKO 900MM X 520MM X 850MM



Large Mud Kitchen (Old Style)

DD-LMKO 1200MM X 520MM X 850MM



**Mud Oven** 

DD-BPC 450MM X 500MM X 910MM



**Small Mud Kitchen** 

DD-CMK 800MM X 500MM X 910MM



Large Mud Kitchen

DD-BMK 1200MM X 500MM X 910MM



**Mud Kitchen Unit** 

DD-SMK 800MM X 500MM X 910MM



**Deluxe Small Mud Kitchen** 

DD-KMK 800MM X 500MM X 910MM



**Deluxe Large Mud Kitchen** 

DD-BUCMK 1200MM X 500MM X 910MM



**Superior Mud Kitchen** 

DD-WMK 1200MM X 500MM X 910MM

# **Timber Play Huts**



**Covered Seating** 

DD-PHTD 2040MM X 1300MM X 1720MM



**Covered Play Hut** 

DD-PH 2040MM X 1300MM X 1720MM



**Wooden Teepee** 

DD-WTP 1200MM X 1200MM X 1800MM



**Small Play Hut (open roof)** 

DD-SPH 1170MM X 900MM X 1080MM

# **Role Play**



**Activity Play Ship** 

DD-MPS 2500MM X 1200MM X 1600MM




**Large Activity Play Ship** 

DD-LPS 3460MM X 1500MM X 1170MM



Locomotive

DD-TL 1200MM X 500MM X 550MM



**Passenger Carriage** 

DD-PC 1200MM X 500MM X 550MM



**Tanker Goods Carriage** 

DD-TGC 1200MM X 500MM X 550MM



**Lumber Goods Carriage** 

DD-LGC 1200MM X 500MM X 550MM

# **EYFS EXTRAS**





**Freestanding Tunnel Mound** 

DD-FTM 1800MM X 1000MM X 580MM



**Construction Workbench with Vice** 

DD-WBV 1000MM X 600MM X 580MM



**Construction Workbench without Vice** 

DD-WB 1000MM X 600MM X 580MM



**Wooden Scales** 

DD-WS 1400MM X 1400MM X 1400MM



**Literacy / Numeracy Shed** 

1500MM X 1200MM X 600MM

# **Mark Making**



Freestanding Dry Wipe Board

DD-DWF 1080MM X 1200MM X 75MM



**Freestanding Painting Board** 

DD-PBF 1080MM X 1200MM X 75MM



Freestanding Mirror Panel

DD-MPF 1080MM X 1200MM X 75MM



**Freestanding Chalk Board** 

DD-CBF 1080MM X 1200MM X 75MM



**Creativity Chalkboard Table** 

DD-CBT



**Recycled Rainbow Easel** 

MX-EAS-RBW

# **Performance Areas**



**Stage Panel + Stage + 2 Benches** 




Stage Panel + Stage



**Stage Backdrop Panel** 

UP-SBP-1 2000MM X 1000MM



**Wooden Stage** 

DD-WST 2000MM X 1000MM X 150MM

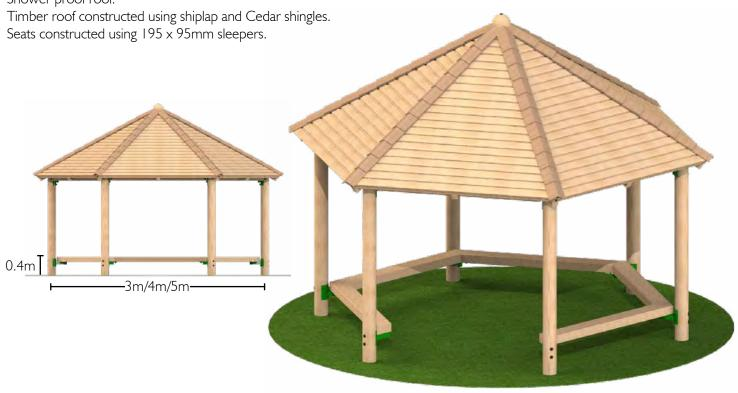


# **Hexagonal Shelters**

All hexagonal shelters are available in 3m, 4m and 5m sizes with the option of a timber deck floor.

#### Hex Shelter with seating

Shower proof roof.



#### Hex Shelter with seating and balustrades



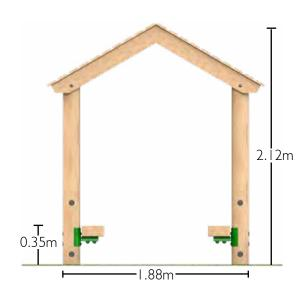






#### **Toddler Shelter**

Seats constructed using 195  $\times$  95mm sleepers. Shower proof roof constructed using shiplap boards. Size: 1.34m  $\times$  1.88m  $\times$  2.12m.



#### **Toddler Shelter with 3 Sides**

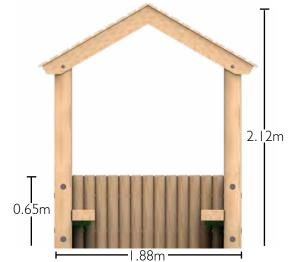
Seats constructed using  $195 \times 95$ mm sleepers. Shower proof roof constructed using shiplap boards. Size: 1.34m  $\times$  1.88m  $\times$  2.12m.



#### **Large Toddler Shelter**

Seats constructed using  $195 \times 95$ mm sleepers. Shower proof roof constructed using shiplap boards. Size: 1.94m x 1.88m x 2.12m.









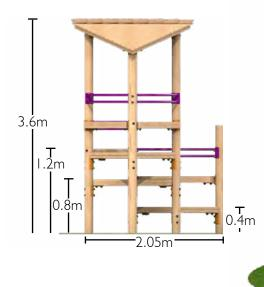
#### **Teen Tower**

Shower proof roof.

Timber roof constructed using Shiplap boards and Cedar shingles.

Seats constructed using 195 x 95mm sleepers. Curved metal back rests.

Size:  $2.94m \times 2.25m \times 3.16m$ .





# Also available with buddy bars Size: $3.85 \text{m} \times 2.4 \text{m} \times 3.16 \text{m}$ .



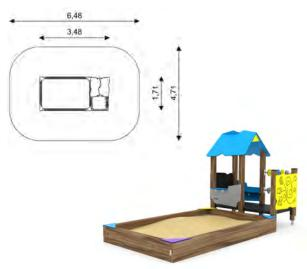
# Creative

# Sand & Water Play

Creative play promotes self-expression and confidence. Its often unstructured pretend play, where the child uses their imagination to create a story and stimulate their senses.

WD 1455



















# Sand & Water Play



Sand Table with Lid

DD-STL
1000MM X 750MM X 550MM



Chalkboard Lid

DD-STL
1000MM X 750MM X 550MM



Mixing Table

DD-MT
1000MM X 1000MM X 500MM



DD-IAT 830MM X 780MM X 620MM



DD-FAT 830MM X 800MM X 495MM



DD-TAT 980MM X 980MM X 500MM



Sand Table with Lid



DD-STCBL 2200MM X 1360MM X 440MM

3 Tier Aquaduct

DD-3WTA

2490MM X 800MM X 495MM

# 0800



# WD 1456





40 cm



8,50 m<sup>2</sup>



< 60 cm







180 cm



14,10 m<sup>2</sup>



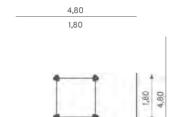
< 60 cm

















32 cm

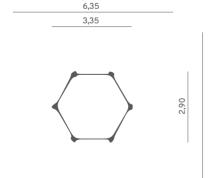


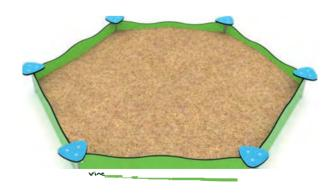
21,10 m<sup>2</sup>



< 60 cm







# 0802-1



40 cm



29,60 m<sup>2</sup>

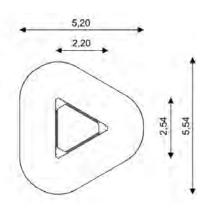


< 60 cm





# WD 1429







30 cm



22,22 m<sup>2</sup>



< 60 cm

# 5,58



\* Flexible dimensions and modular system giving possibility to configure according to individual needs

# WD 1458



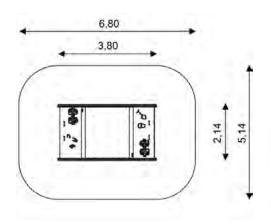
27 cm



29,20 m²



< 60 cm





# WD 1457

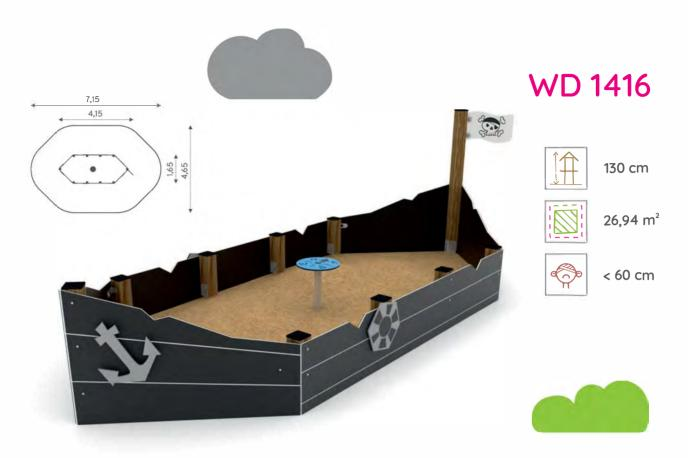
28 cm



33,26 m<sup>2</sup>



< 60 cm










# Sand adventure rocker

#### **Scale - Z500**





## Sand table - Z400



## Sand mill - Z200










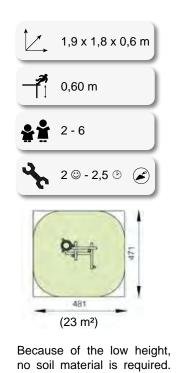
# Magic dragon - Z100

**Z**100





## Goblin nest - S425



Its use is however advisable. Vertical poles in oak directly



# Health & Fitness

Our health & fitness range is hugely diverse can includes items such as Multi Use Games areas, outdoor fitness equipment, sports table, and ninja agility courses, all items have been designed to promoting active lifestyles and to encourage young people to move more and help improve their dexterity and coordination



# TEQBALL'

Teqball is a new and innovative sports table is a great way to play your favorite sports, Blending Football with Table Tennis, the table allowing you to play a variety of different sports.

## Ninja agility course

Our unique ninja agility course is designed to develop the fundamentals of movement: agility, balance and coordination, which are key in all forms of exercise.

This modern take on a fitness classic helps get youngster active in a fresh and fdun new way.











#### Features:

- o I x Cricket Wall
- o I x Colour Wall
- o I x Goal Wall

# MA-101 - Triple Access Combi

Dimensions: L  $\times$  D  $\times$  H - 2.7  $\times$  2.2  $\times$  3.2m



#### Features:

- I x Cricket Wall
- o I x Colour Wall
- o I x Goal Wall

# MA-102-TripleAccess Fence

Dimensions: L x D x H - 8.7 x 4.9 x 3.2m



#### Features:

- o I x Colour Wall
- o I x Skills Wall
- o I x Cricket Wall
- o I x Jump Wall
- o I x Goal with Nylon Net Wall

#### Multi Active Games Areas

Dimensions: L x H - 14.3m x 3.2m \* Markings sold separately



MA-311 - 3 Panel Wall

#### Features:

- o I x Colour Wall
- o I x Skills Wall and I x Goal with Nylon Net

Wall Dimensions: L x H - 8.9m x 3.2m



#### Features:

- I x Cricket Wall
- o I x Skills Wall
- O I x Goal with Nylon Net

# MA-307 - 3 Panel Wall

Wall Dimensions: L x H - 8.9m x 3.2m

\* Markings sold separately



#### Features:

- o I x Cricket Wall
- o I x Jump Wall
- o I x Goal with Nylon Net

#### MA-310 - 3 Panel Wall

Wall Dimensions: L x H - 8.9m x 3.2m

\* Markings sold separately



MA-309 - 3 Panel Wall

#### Features:

- o I x Colour Wall
- o I x Cricket Wall
- o I x Goal with Nylon Net

Wall Dimensions: L x H - 8.9m x 3.2m \* Markings sold separately



MA-504 - 5 Panel Wall

#### Features:

- o I x Maths leap wall
- I x Team knockout wall
- I x Jump wall
- o I x Goal with Nylon Net Wall



#### Features:

- o I x Team Knockout Wall
- o I x Skills Wall
- o I x Goal with Nylon Net Wall

MA-301 - 3 Panel Wall

Dimensions: L x H - 8.9m x 3.2m



#### Features:

- o I x Cricket Wall
- o I x Jump Wall
- o I x Skill Wall
- o I x Skill Wall Solid
- o I x Goal with Nylon Net

MA-511 - 5 Panel Wall

Wall Dimensions: L x H - 14.3m x 3.5m



MA-505 - 5 Panel Wall

#### Features:

- o I x Colour Wall
- o I x Cricket Wall
- o I x Skill Wall
- o I x Jump Wall
- o I x Goal with Nylon Net

Wall Dimensions: L  $\times$  H - 14.3m  $\times$  3.5m \* Markings sold separately



# MA-204 - Custom Sign

Why not add your own logo, moto or message to your multi active games area?

# Game Walls & Markings


# Football / Basketball Goal



3m Football/Basketball Goal GO2001-NYLON




# Skill Walls



3m Skill Wall MA-001

2m Skill Wall MA-003



3m Skill Wall Solid MA-005

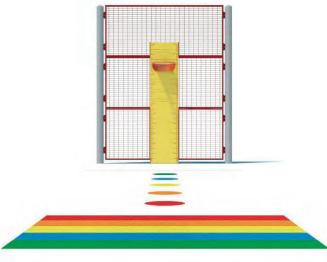
2m Skill Wall Solid MA-007



# Game Walls & Markings



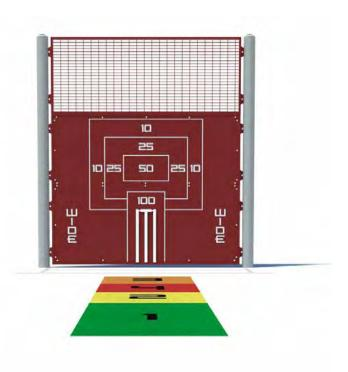
# Jump Wall



3m Jump Wall MA-017 2m Jump Wall MA-025




# Cricket Wall



3m Cricket Wall MA-013 2m Cricket Wall MA-015

# Outdoor fitness equipment thats perfect for KSI & KS2



This compact multi use fitness unit includes a double health walker with slalom skiers either end



This multi users outdoor fitness unit offers a wealth or engagement ans exclusivity for up to eight users at any time.

#### This unit features:

- ✓ Double Health walker
- ✓ Slalom skiers
- ✓ Double waist twister
- ✓ Tai Chi
- ✓ Arm pedal bike



# WHAT IS TEQBALL?








Teqball is a new football-based sport, which is perfectly suitable for professional footballers as well as amateur enthusiasts whose ambition is to develop their technical skills, concentration and stamina. However, it is not only your skills you can improve on this specially-curved board. All you need is an opponent at the other end of the Teqball table and the game can begin! If you can juggle a ball three times, you can excel at teqball as well.

Tegball is not about luck; the best players always win.

Teqball is the purest type of football, since there is no physical contact between the players, and therefore injuries resulting from impacts or rough tackling can never take place in the game or during practice. Moreover, the players cannot touch the table either, according to the official rules, which further reduces the risk of injury.

"Teqball is not football's rival but rather it's complement. Teqball enhances players' confidence, perfects their passing techniques and develops decision making skills, not to mention the so-called 'first touch' moves that are more than essential in modern-day football."

Ronald Koeman
DUTCH FOOTBALL LEGEND



- waterproof
- Q UV proof
- fixed structure
- easy to assemble
- can be fixed to the ground







# TEQBALL SMART



# Parkour paths

We love this new "Parkour path" which is a sports unit that caters for parkour, street workout and tag all in one unit!!



#### **Balance parks**

Balance is fundamental in all human movement. Research shows that balance skills help children to develop better language, improve reading and writing skills, improve concentration and body control. In practicing new skills in all sports, good balance is a fundamental, strong and is great benefit in fighting sedentary lifestyles.









# Dragon Play & Sports





www.dragonplay.co.uk | sales@dragonplay.co.uk | 02922 677190

Dragon Play & Sports Ltd

Britannia House 3 Caerphilly Business Park, Caerphilly CF83 3GG



